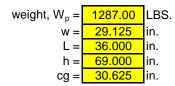
Project: LIVERMORE, CA 94550 page: 1 of 2

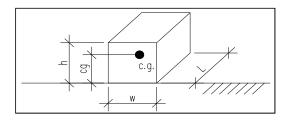
Date: 5/19/2015 Engineer: XXX

FUTERA XLF 4000 BOILER SEISMIC ANCHORAGE (ASCE 7-05)

Slab on Grade Applications Only

Equipment Parameters:





Seismic Parameters:



$R_p =$	2.500	(Default value for Anchorage per ASCE 7-05 Table 13.6-1)
$F_a =$	1.000	(ASCE 7-05 Table 11.4-1)
$S_{MS} = F_a * S_s =$	1.798	(ASCE 7-05 Eqn. 11.4-1)
$S_{DS} = 2/3*S_{MS} =$	1.199	(ASCE 7-05 Eqn. 11.4-3)

Seismic Design Category = **D**

Seismic Force:

$$F_p = (0.4*a_p*S_{DS}*W_p)/(R_p/I_p) = \begin{tabular}{c|c} $\bf 370.2$ & LBS. (ASCE 7-05 Eqn. 13.3-1) \\ Upper Limit: $F_{pMAX} = 1.6*S_{DS}*I_p*W_p = \begin{tabular}{c|c} $\bf 3702.4$ & LBS. (ASCE 7-05 Eqn. 13.3-2) \\ Lower Bound: $F_{pMIN} = 0.3*S_{DS}*I_p*W_p = \begin{tabular}{c|c} $\bf 694.2$ & LBS. (ASCE 7-05 Eqn. 13.3-3) \\ \hline F_{p, DESIGN} = \begin{tabular}{c|c} $\bf 694.2$ & LBS. \\ \hline \end{tabular}$$

Project: LIVERMORE, CA 94550

Date: <u>5/19/2015</u> Engineer: XXX

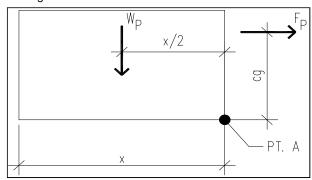
FUTERA XLF 4000 BOILER SEISMIC ANCHORAGE (ASCE 7-05)

Design Anchorage Force:

Horizontal Shear Force Per Anchor:

$$R_H = F_p/4 =$$
 173.6 LBS.

Overturning Resistance About Point A:



$$x = 29.13$$
 in. $x = lesser of L or W$

2 of 2

page:

$$M_{OT} = F_p^* cg =$$
 1771.7 LBS.-FT.

$$M_{RES} = W_p^* x/2 = 1561.8$$
 LBS.-FT. **Uplift**

Vertical Acceleration: assume $\rho = 1.0$

Ev =
$$\rho^* Fp + 0.2^* S_{DS}^* W =$$
 482.1 LBS. (ASCE Section 13.3.1)

$$R_{VNETUP} = (M_{OT}/(2*x))-(W_p/4)+(Ev/4) =$$
 LBS. **No Uplfit**

Force Summary Per Corner:

Component Anchorage:

$$R_{HNET} =$$
 173.6 LBS. $R_{VNETUP} =$ **0.0** LBS.

Anchors Embedded in Concrete or CMU:

$$1.3*R_p*R_{HNET} =$$
 564.0 LBS. $1.3*R_p*R_{VNETUP} =$ **0.0** LBS.